

SEIZE THE DAY

Adventures aboard the SDX® 250
Outboard are all about maximizing
fun and time spent on the water.
Showcasing versatility, capacity and
comfort, the vessel offers powerful
propulsion and premium amenities to
suit a wide range of aquatic activities.
The oversized bow encourages
relaxation, the open cockpit offers
room for everyone and integrated
storage provides space for everything.
Whether entertaining, dock hopping
or tubing, the SDX 250 Outboard is
capably equipped for a full day filled
with sun and surf.







STANDARD SPECIFICATIONS



STANDARD PROPULSION

Mercury® 250 Verado® V8 Outboard with DTS (250 hp / 186 kW) - black



CRUISING SPEED

25-27 mph / 40-43 kph



WIDE OPEN THROTTLE (WOT)

40-43 mph / 64-69 kph



FUEL CAPACITY

75 gal / 284 L



RANGE

200 mi / 322 km (cruising speed) 160 mi / 257 km (WOT)



LENGTH OVERALL

27'11" / 8.51 m with outboard



BEAM

8'6" / 2.59 m



BRIDGE CLEARANCE

5'3" / 1.60 m without tower 7'10" / 2.39 m with tower (optional)



DRAFT

DRY WEIGHT

6,042 lb / 2,741 kg

37" / 94 cm (outboard down) 23" / 58 cm (outboard up)

WATER READY WEIGHT

6,959 lb / 3,157 kg (fully optioned)



WATER CAPACITY

14 gal / 53 L (requires Water System Bundle)



HOLDING TANK

6 gal / 23 L (requires Water System Bundle)



CAPACITY

14 people / 2,300 lb / 1,043 kg Maximum: 3,660 lb / 1,660 kg



DEADRISE

21°



- 1) Speed determined by GPS. Fuel consumption based on total usage by engines. MPG computed from MPH and GPH. Range based on 90% of total fuel capacity.
- 2) The performance data shown is valid only for the specific boat tested and the conditions that existed when the test was performed. Many factors may affect performance, including but not limited to, installation of certain options; vessel loading and trim; weather and sea conditions; and engine, propeller, and hull bottom conditions. Sea Ray makes no performance guarantees.



AT A GLANCE

COCKPIT ENHANCEMENTS

The cockpit includes an integrated cooler compartment, inductive charging stations (available with the Entertainment Bundle) and a table (available with the Comfort Bundle).

ADJUSTABLE SEATING

The helm and port companion seats feature convertible backrests that transform them into aft-facing loungers.

C STARBOARD COMPARTMENT

The convenient starboard compartment can be used to store gear or upgraded to a head for uninterrupted boating.



AT A GLANCE

A SEAMLESS CONTROL

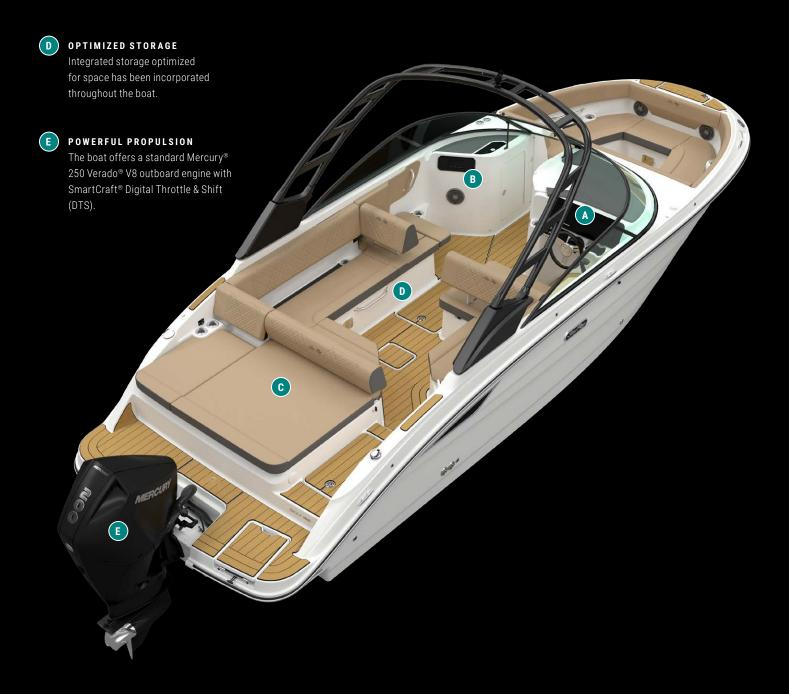
The helm is equipped with a Digital Dash for effortless captaining, including a 9" Simrad® NSX® touchscreen display with Mercury® SmartCraft® Connect.

B FUSION® AUDIO

Listen to music out on the water with premium sound from the Fusion® stereo or select the Entertainment Bundle for a Fusion® Premier audio system.

C CONVERTIBLE SUNPAD

Presenting a spot to relax, the sunpad features a backrest that folds down to extend the area.





















COLORS & MATERIALS

EXTERIOR COLOR SCHEMES





VINYL UPHOLSTERY COLORS







Stone Light gray base with gray accents

CANVAS



Sunbrella® Black

BOW & COCKPIT FLOORING



Non-skid fiberglass (standard) SeaDek® – Brown



wn SeaDek® – Gray




Infinity woven vinyl – Brown



Infinity woven vinyl - Gray

SWIM PLATFORM FLOORING



Non-skid fiberglass (standard)



SeaDek® - Brown



SeaDek® - Gray



STANDARD FEATURES

BOW & COCKPIT

- Cup holders, stainless steel (13)
- Floor liner, fiberglass
- Lighting, LED (courtesy)
- · Outlets, 12V accessory
- Outlets, USB-A & USB-C dual port (4)
- · Self-bailing cockpit
- · Side entry step (starboard cockpit)
- Vinyl, marine grade with mildew & UV protection

DOORS

- Bow walkthrough with hinged windshield door & fiberglass block-off door
- · Hatch for bilge access, gas-assisted
- · Transom door, fiberglass

SEATING

- · Bow seating, U-shaped with removable cushions
- · Cockpit social area
 - · Aft L-shaped bench seating
 - · Opposing starboard seating
- Helm seat, oversized with convertible backrest & flip-up bolster
- Port companion seat with convertible backrest & flip-up bolster
- · Sunpad with convertible backrest

STORAGE

- · Bow compartment with anchor storage
- Bow storage, gas-assisted (in floor)
- · Bow storage (under seating)
- Cockpit storage, gas-assisted (under seating)
- Integrated cooler or storage, fiberglass with drain (under bow seating)
- Integrated cooler or storage, fiberglass with drain (under cockpit seating)

HULL & DECK

- Cleats, stainless steel through-bolted (8") 6
- · Deck fill plate, stainless steel
- Drain plug
- · Entry access (port & starboard)
- Eyes, stainless steel (bow & stern)
- · Handrails, stainless steel (bow & cockpit)
- · Horn, built-in
- Light, removable (stern)
- Lights, navigation (stainless steel) integrated into deck
- · Rub rail, PVC with stainless steel insert
- · Stringer system, fiberglass
- Swim platform, integral with deck-mounted stainless steel four-step swim ladder & grab handle
- Thru-hull fittings, stainless steel
- · Windshield, tempered tinted curved glass

STORAGE

- · Glove box, lockable (port dash)
- Storage, gas-assisted with drain (transom walkway floor)
- Storage (under port console)
- · Storage with lockable door (under helm)
- Lighting, LED (courtesy)

TECHNICAL

ELECTRICAL

- Battery switches
- Fuse block

FUSION® AUDIO SYSTEM

- RA210 AM/FM stereo (port dash)
- Bluetooth™
- Digital Signal Processing (DSP)
- Wi-Fi audio streaming with Apple AirPlay® 2
- XS Series speakers (6.5") 2 pairs

HELM

- · Alarm, engine (oil & water)
- Digital Dash (9")
 - · Active Trim control & monitoring
 - Chartplotter with preloaded charts (North America only)
 - Mercury Marine® SmartCraft® Connect
 - Simrad® NSX® 9" touchscreen display
 - Transducer with depth, water temperature & fishfinder
- Mercury Marine® SmartCraft® Digital Throttle & Shift (DTS)
- Active Trim speed-based automatic engine trim system with integrated GPS
- Engine start / stop
- · Steering, power-assisted with tilt wheel
- Switch panel with illuminated weatherproof chrome switches
- · Tilt & trim, power

MECHANICAL

BILGE

- · Bilge lighting, 12V
- Bilge pump, 1100 GPH 12V automatic (aft)
- Bilge storage (aft)
- Fire extinguisher discharge port
- · Vents, integral

FUEL SYSTEM

- · Evaporative emissions fuel system
- · Fuel lines, USCG compliant
- Fuel tank with anti-siphon valve & electric sending unit

UNDERWATER GEAR

· Propellers, stainless steel



OPTIONS & ACCESSORIES

PROPULSION

- Mercury® 250 Verado® V8 Outboard with DTS (250 hp / 186 kW) - white
- Mercury® 300 Verado® V8 Outboard with DTS (300 hp / 224 kW) - black or white

BOW & COCKPIT

- · Boarding ladder, stainless steel concealable four-step (bow)
- Flooring, Infinity Luxury Woven Vinyl™ (snap-in)
- Flooring, SeaDek® (glue-down)

HULL & DECK

- · Interior upholstery upgrade for the head/underhelm compartment
 - Cushions
 - Headliner
- · Ski tow pylon, removable
- · Windshield wiper (starboard)

HEAD

Options require Water System Bundle.

- · Countertop, solid surface
- · Gray water system
- · Holding tank level indicator
- · Macerator with seacock interlock system
- · Pump-out head with sink, faucet & holding tank
- · Trash receptacle
- VacuFlush® head with sink, faucet & holding tank

TOPS & CANVAS

- · Accent panels for tower
- Bimini top & boot with stainless steel ball & socket
- · Mooring cover black
- Sunshade, manual with poles (bow seating)
- · Wakeboard racks, swivel
- · Watersports tower, electric folding with integrated Bimini top - black or white

TECHNICAL

ELECTRICAL

Battery charger, 12V onboard (triple bank)

ELECTRONICS

- 1st Mate[™] Marine Safety & Security System
- Fusion® tower speakers (only available with Entertainment Bundle)
- Apollo™ Series monoblock amplifier for subwoofer (1400W)
- Signature Series can speakers (8.8" 2)
 - hlack or white

HELM

- · Digital Dash, dual (9")
 - · Active Trim control & monitoring
 - · Chartplotter with preloaded charts (North America only)
- Mercury Marine® SmartCraft® Connect
- Simrad[®] NSX[®] 9" touchscreen displays (2)
- · Transducer with depth, water temperature & fishfinder

MECHANICAL

UNDERWATER GEAR

Trim tabs, electric with indicator

TRAILERS

- · Trailer, galvanized
- · Trailer, painted

BUNDLES

COMFORT BUNDLE

- Filler cushion (bow)
- Table with dedicated storage, teak (bow)
- Table with dedicated storage, teak (cockpit)

ENTERTAINMENT BUNDLE

ELECTRONICS

Inductive charging stations (4)

FUSION® PREMIER AUDIO SYSTEM UPGRADE

- Apollo™ RA770 AM/FM stereo (port dash)
 - Apollo™ Series amplifier, 5-channel (1600W)
 - ARX remote unit (transom)
 - Bluetooth™
 - Digital Signal Processing (DSP)
 - Signature Series speakers (7.7") 3 pairs
 - · Signature Series subwoofer (10")
 - Wi-Fi audio streaming with Apple AirPlay® 2

ESSENTIALS BUNDLE

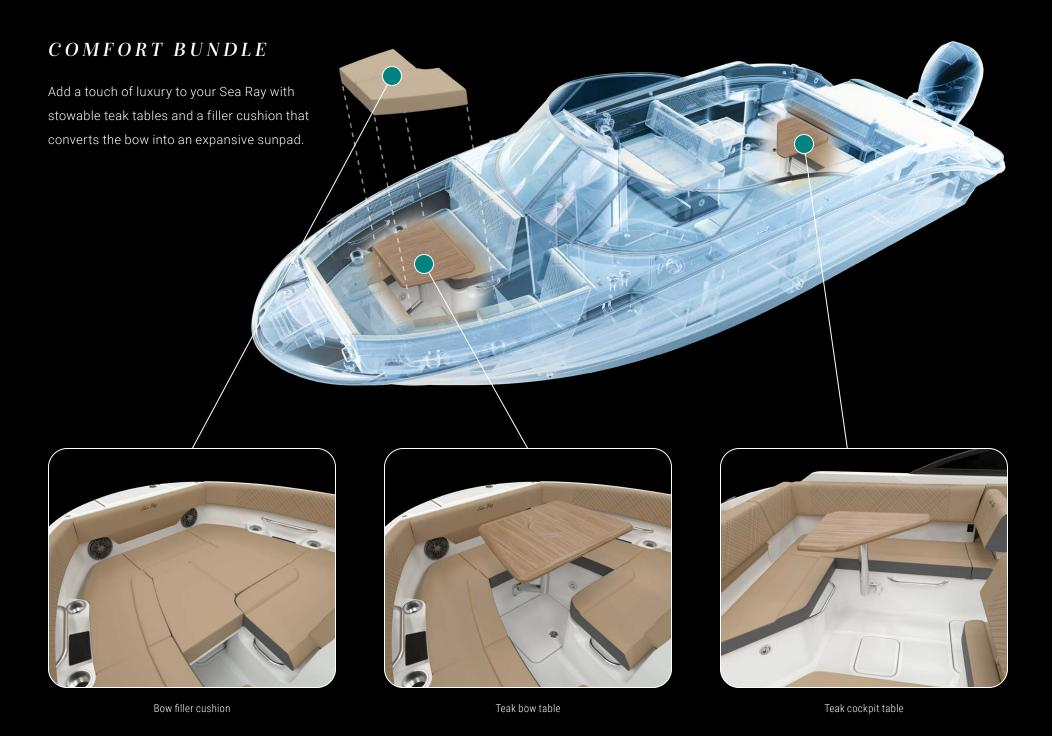
- · Cockpit & tonneau covers
- · Fender clips, quick connect (6)
- · Flagpole with base & U.S. flag
- Swim platform flooring, SeaDek® (glue-down)

LIGHTING BUNDLE

- · LED RGB-W color-changing & white accent lighting package
- · Lighting for bow & cockpit
- Underwater thru-hull (2 lights)
- · Lights, docking

WATER SYSTEM BUNDLE

- · Bow washdown
- Pullout sprayer (transom)
- · Water pressure system with 12V pump & filtration




ENTERTAINMENT BUNDLE

Keep the fun going all day long with inductive charging stations and the next level in marine audio entertainment from Fusion®.



Fusion® Premier Audio system with Apollo™ RA770 stereo





ARX remote unit and Signature Series speakers



Signature Series subwoofer and speaker



Signature Series bow speakers



ESSENTIALS BUNDLE Cockpit and tonneau covers For a superior boating experience, elevate your Sea Ray with some of the most popular accessories requested by boaters.

Quick connect fender clips

Flagpole with base and U.S. flag

SeaDek® swim platform flooring



WATER SYSTEM BUNDLE

Rinse sand from your Sea Ray and gear while out on the water with a convenient bow washdown and transom sprayer.



Transom pullout sprayer



Bow washdown



LAYOUT



DECK / COCKPIT



